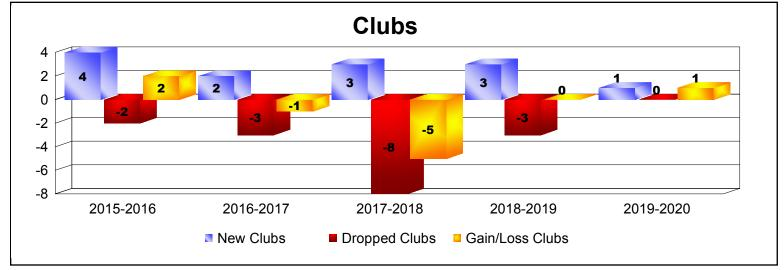
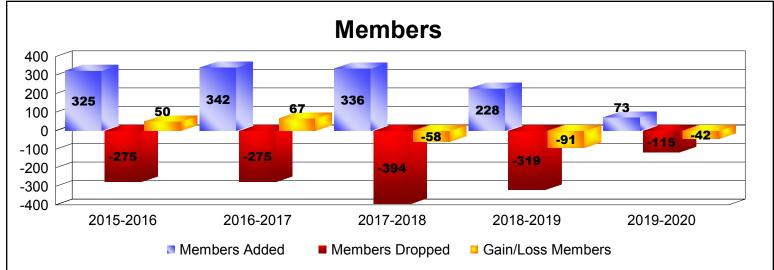
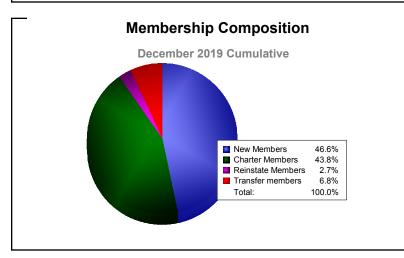
District B 2

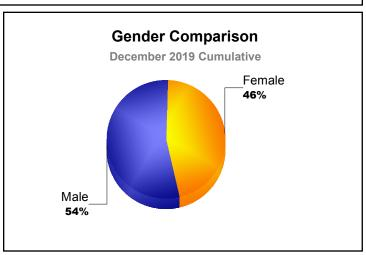
As of December 2019 Cumulative

Year	New Clubs	Dropped Clubs	Gain/ Loss Clubs	New Members	Charter Members	Reinstate Members	Transfer Members	Total Member Added	Total Members Dropped	Gain/ Loss Members
2015-2016	4	-2	2	208	107	7	3	325	-275	50
2016-2017	2	-3	-1	266	62	10	4	342	-275	67
2017-2018	3	-8	-5	205	86	25	20	336	-394	-58
2018-2019	3	-3	0	95	93	31	9	228	-319	-91
2019-2020	1	0	1	34	32	2	5	73	-115	-42
Average	3	-3	-1	162	76	15	8	261	-276	-15









MBR0065 Page 1 of 1 1/6/2020 4:35:47AM